





National Sailing Regatta 2023/24

Organising Authority (OA) is Draycote Water Sailing Club in conjunction with the Independent School Association. 12th October 2023

SAILING INSTRUCTIONS

The notation '[DP]' in a rule means that the penalty for a breach of that rule may, at the discretion of the Protest Committee, be less than a disqualification

1. RULES

- 1.1. This event is governed by the rules as defined in *the Racing Rules of Sailing 2021-2024*.
- 1.2. Competitors shall sail in accordance with the <u>RYA Racing Charter</u>.
- 1.3. Class Rules shall apply as standard

2. CHANGES TO SAILING INSTRUCTION

- 2.1. Changes to the sailing instructions will be posted at least 30 minutes before the first warning signal on the day it will take effect and shall be valid for all subsequent races in the series.
- 2.2. Changes to the schedule of races will be posted by 20:00 on the day before it takes effect.

3. COMMUNICATION WITH COMPETITORS

- 3.1. The official notice board will be the event page <u>online</u>.
- 3.2. The race office will be the shop, can also be contacted via the online form.

4. CODE OF CONDUCT

- 4.1. [DP] Competitors and support persons shall comply with all reasonable requests from race officials, club volunteers, marshals and staff.
- 4.2. [DP] All Competitors and support person must abide by Draycote water sailing club rules and water authority regulations, failing to comply may result in disqualification without a hearing. This changes RRS 63.1

5. SIGNALS MADE ASHORE

- 5.1. Signals made ashore will be made on the club flag pole located on the patio
- 5.2. When AP is displayed ashore '1 minute' is replaced with 'not less than 30 minutes in race signals AP.
- 5.3. [DP] Flag D with one sound signal means 'boats shall not leave the shore until this signal is made; the warning signal shall not be less than 30 minutes after Flag D is displayed'
- 5.4. Signals ashore made under a class flag only apply to that class
- 5.5. Competitors should note, signals may be flown from the flagpole in connection to club racing, these will be flown under a club flag.

6. SCHEDULE OF RACES


6.1.

Date	Activity	Time
12 th October 23	Race 1 warning signal	09:55
	Race 2	ASAP after race 1
	Lunch	ASAP after race 2
	Race 3 warning signal	Approx 45 mins after race 2 end
	Race 4	ASAP after race 3

- 6.2. The rookie fleet are expecting to complete 8 races, 2 races per 1 race for main fleet where possible.
- 6.3. On the last day of racing no warning signal will be made after 15:30.
- 6.4. To alert boats that a race will begin shortly, the orange start line flag will be raised with one sound signal 1 minutes before the warning signal.

7. CLASS FLAGS

- 7.1. Main fleet Class flag
- 7.2. Rookie fleet Class flag



8. RACING AREA

- 8.1. The racing area is Draycote Water.
- 8.2. Competitors should note club racing may also be taking place on the water.

9. COURSES

- 9.1. The diagrams in 'SI addendum 1' should the course, including approximate angles between legs, the order in which marks to be passed and the side each mark is to be left
- 9.2. No later than the warning signal the race committee shall display the course letter and number of laps on the back of the committee boat.

10.MARKS

- 10.1. All rounding marks will be orange dumpy for main fleet and yellow pencils for rookie fleet.
- 10.2. The starting mark will be a boat or danbuoy displaying an Orange flag
- 10.3. The finishing mark will be a boat or danbuoy displaying an Orange flag.

11.OBSTRUCTIONS

- 11.1. Boats shall no sail at any time within 30 meters of the shore except in an emergency or in front of the club compound
- 11.2. Fishing boats whether engaged in fishing or not, this includes the area the line extends from or being cast in.
- 11.3.Rescue boats or committee boats when not displaying defined start or finish signals.
- 11.4. The Section in the vicinity of A and M marked by the Yellow Buoys (building site).

12.THE START

- 12.1. The start line will be between a staff displaying an orange flag on the committee vessel and the start mark
- 12.2. [DP] Boats who's warning signal has not been made shall keep clear of the starting area.
- 12.3.Boats failing to start with 4 minutes after her starting signal will be scored DNS without a hearing. This changes RRS A5.1 and A5.2.
- 12.4.A race may not be started if, in the opinion of the racer officer there is excessive or insufficient wind.
- 12.5. If there is a general recall the starting order will be maintained with the recalled fleeting getting a new start not less than 1 minute after removal of '1st substitute'.

13.CHANGES TO THE NEXT LEG OF THE COURSE

- 13.1. The position of marks may be changed by less than 50m during a race, such a change will only be made if no boat is sailing towards the mark. Flag C will not be flown to indicate this change, nor will "+" or "-". This changes RRS 33.
- 13.2.If a change of more than 50m in any direction is required this will be signalled in line with RRS 33.

14.THE FINISH

- 14.1.The finish line will be between the flag pole on the committee vessel and the finish mark.
 - 14.1.1. To signal the end of the race, the Committee vessel will display flag S with 2 sound signals, boats finish when they next cross the start/finish line having completed their current lap.
 - 14.1.2. In exceptional circumstances a competitor(s) may be finished with Flag W, in this case their time crossing the line for the previous lap will be used to calculate corrected time. Boats finished in this way will be scored in order of their corrected times after boats who finished correctly. This changes RRS 28.1.
 - 14.1.3. Results for handicap fleets will be based on corrected times /laps using RYA PY handicap system.

15.TIME LIMITS

15.1. (Main fleet)

Mark 1-time limit	Race Target Time	Finishing Window	Max Race Time
15 minutes	40 minutes	10 minutes	60 minutes

- 15.2. If no boat passes mark 1 within the mark 1 time limit the race will be abandoned
- 15.3. Failure to meet the race target time will not be grounds for redress, this changes RRS 62.1(A)
- 15.4. Boats failing to finish within the finishing window after the 1st boat to sail the course and finish or within the time limit, whichever is later will be scored "Did not finish". **This changes RRS 35.**

16.HEARING REQUESTS

- 16.1. The Protest time limit will be 30 minutes after the last boat in her class finishes the last race of the day or 'no more racing today' is signalled by the race committee, whichever is later.
- 16.2. The protest time will be displayed on the official notice board (see SI 3.1).
- 16.3. Hearing request forms are submitted <u>online</u>.

17.SAFETY REGULATIONS

- 17.1.A boat retiring from a race shall inform the race committee or safety boat before returning to shore.
- 17.2. During the months of November, December, January, February and March, all persons on the water shall wear exposure proof clothing. For the purpose of this instruction 'Exposure proof clothing' shall mean an adequate expanded neoprene wet suit providing protection from neck to ankle or a dry suit providing watertight cover from neck to ankle.

18.REPLACEMENT OF CREW OR EQUPIMENT

18.1.[DP] Substitution of damaged or lost equipment is not allowed unless authorised by the race committee in writing. The request must be at the first reasonable opportunity, this may be after the race.

19.EQUIPMENT MEASURES AND CHECKS

19.1. A boat or equipment may be inspected at any time for compliance with class rules, NOR or SI.

20.SUPPORT TEAMS

20.1. Support teams and vessels will not be allowed on the water.

21.TRASH DISPOSAL

21.1.Trash must not be places on support vessels and must be carried by competitors until returning to shore.

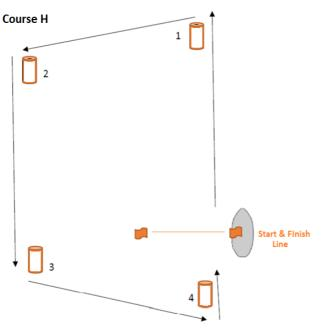
22.BERTHING

22.1.[DP] Boats shall be kept in their assigned places while they are in the dinghy park for the duration of the regatta unless instructed otherwise.

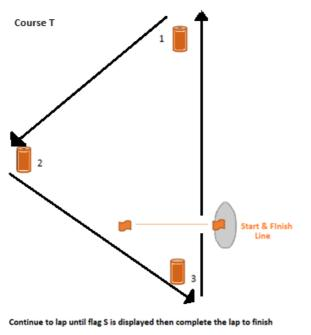
23.INSURANCE

23.1.Each participating boat shall be insured with valid third-party liability insurance with a minimum cover of £3,000,000 per incident or the equivalent.

SI addendum 1 – Note the Marks shapes / colours may vary to the diagrams.



Continue to lap until flag S is displayed then complete the lap to finish



End of Sailing Instructions